



### Advantages of ILX3525

- Ultra bright industry leading High Efficacy (Im/W) LED industrial light
- IP68 and Petro-Chemical Industry rated luminaire with an exceptional 10-Year Limited Warranty
- Hazardous Area and High Heat Rating with an operational temperature of  $40 \sim +60^{\circ}$ C
- NEMA 4X industrial grade Dura-Guard powder coating with 10 years protection on weather and corrosion
- Marine Rated Stainless Steel components and trimmings
- Proprietary wide angle optics enabling glare-free uniform lighting for all applications.
  - Eliminating the need for costly and fragile plastic lenses
- Advanced Thermal Technology enables low LED junction temperatures (Tj) for maintenance free long life
- High efficiency LED driver with integrated smart circuitry and surge & transient voltage protection
- Optional programmable RF Wireless Smart Control System with PIR motion & daylight sensor enabling greater savings and flexibility
- L70 Rating @ Ta 25°C over 150,000 hour rated life
- Designed and engineered in USA

### **Application**

- Oil & Gas
- Mining
- Gas Canopy Lighting
- Food processing plants
- Foundries
- Paper and Pulp Mills
- Desalination Plants
- Chemical Plants
- Power Generation
- Water & Sewage



## **Extreme Application LED Lighting**

### **Optic Options**

**02 - Type II** / wall mount & perimeter lighting applications

M - Medium



**S5 - Type V Rectangular** / symmetric for canopies, tunnels, parking garages and wide flood applications

M - Medium



**F5 - Type V Opaque - Frosted** / symmetric for ultra uniform & low glare applications

L - Long





# **Extreme Application LED Lighting**

## **Mounting Options**



#### **SPRING LOADED SNAP & SLIDE SURFACE MOUNTING SYSTEM**

Part Number	Part Description
SSL-ILX3525-SS	Snap & Slide Surface Mount Bracket / Stainless Steel



#### **SPRING LOADED SNAP & SLIDE MOUNTING SYSTEM**

Part Number	Part Description
SSL-ILX3525-45SS	Snap & Slide Hanging System / 18" (45cm) / Stainless Steel
SSL-ILX3525-90SS	Snap & Slide Hanging System / 36" (90cm) / Stainless Steel



#### **CHAIN CHANDELIER MOUNTING SYSTEM**

Part Number	Part Description
CH4-ILX3525-45SS	4 Link Chain Chandelier System / 18" (45cm) / Stainless Steel
CH4-ILX3525-90SS	4 Link Chain Chandelier System / 36" (90cm) / Stainless Steel



#### **WALL MOUNTING SYSTEM**

Part Number	Part Description
W90-ILX3525-G	90° Wall Mount Elbow Bracket / Galvanized Steel Gray



#### **VARIABLE ANGLE SWIVEL MOUNTING SYSTEM**

Part Number	Part Description
SWL-ILX3525-SS	Variable Angle Swivel Mounting Bracket / Stainless Steel



# **Extreme Application LED Lighting - 75Watt**

## **Ordering Information**

#### **ILX3525**

5	Wattage	Voltage	<b> </b>	Optics	Pitch	-	CCT	Driver	-	Mounting *
		UV = 90-277VAC DV = 127-300VDC		02 = Type II S5 = Type V Rectangular F5 = Type V Frosted B2 = Billboard	M = Medium L = Long		40 = 4000K	ND = Non-Dimmable DM = Dimmable DS = Dimmable With Sensor		SSL = Snap & Slide CH4 = 4 Chain W90 = Wall Mount SWL = Swivel Mount

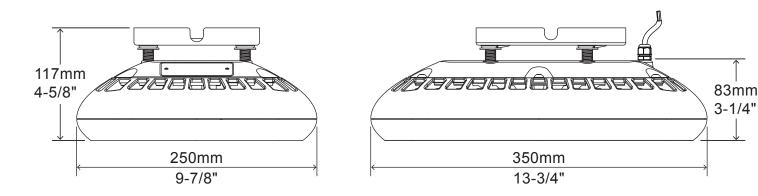
<sup>\*</sup> SSL mount is standard, please see mounting options accessories for details.

NOTE: Outdoor application and corrosive environment please request glass lens. Gray is the standard exterior color. Other colors are available on request.

## **Example**

Part Number	Part Description
ILX3525-075UV-S5M-50DS-SSL	LED Industrial Light / 75 Watt / 90-277VAC / Type V Rectangular / Medium Pitch / 5000K Cool White / Dimmable with Motion Sensor / Snap & Slide

### **External Dimensions**



## **Packaging Information**

Case Quantity	Dimensions (LxWxH)	Weight
1	38.5 x 28.5 x 16.5 cm 15½ x 11¼ x 6½ in	5.7 kg 12.5 lbs



## Extreme Application LED Lighting - 75Watt - Type II / V

### **Specification - Type II / Type V Rectangular**

Input Voltage	90-277VAC 47~63Hz / 127-300VDC
Fixture Watts	75 Watt
Lumens (Total) *	9,150 Lumens
Efficacy *	122 Lumens / W
LED Model	Lumileds / Nichia / Cree
Number of LEDs & Driving Current	12@650mA
CRI	75
T」- Junction Temp (T₂ @ 25°C)	58°C
L70 Rating @ T₂25°C	> 150K hours
Lighting Control	Dimmable (0-10V, PWM) / Daylight & Motion Sensor
Warranty	10-Year Limited
Operational Temperature (Ta)	-40°C ~ 60°C
Storage Temp. / Humidity	-40°C ~ 80°C / IP68 Waterproof Rated Fixture
Transient Surge Protection	6kV / 3kA (optional 10kV / 5kA) (L - L, L-G)

\* Test data @ 25°C

NOTE: All Values Have ±7% Tolerance

NOTE: Light intensities measured directly below fixture





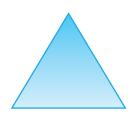






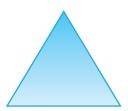


# Illumination Levels - Type II & Type V Rectangular



Type II - Medium					
Height	LUX	FC			
4m / 13ft	311	29			
5m / 16.5ft	228	21			
6m / 20ft	151	14			
7m / 23ft	119	11			
8m / 26ft	87	8			

OPTICS: Type II Reflector & Linear Glass Lens.



Type V Rectangular - Medium				
Height	LUX	FC		
4m / 13ft	285	26		
5m / 16.5ft	182	17		
6m / 20ft	126	12		
7m / 23ft	93	9		
8m / 26ft	71	7		

OPTICS: Type V Rectangular Reflector & Clear Glass Lens.



# Extreme Application LED Lighting - 75Watt - Type V Frosted

### **Specification - F5 Type V Frosted**

Input Voltage	90-277VAC 47~63Hz / 127-300VDC
Fixture Watts	75 Watt
FIXILITE VVAIIS	75 Wall
Lumens (Total) *	7,800 Lumens
Efficacy *	104 Lumens / W
LED Model	Lumileds / Nichia / Cree
Number of LEDs & Driving Current	12@650mA
CRI	70 / 80
T」- Junction Temp (Ta @ 25°C)	54°C
L70 Rating @ T₂25°C	> 160K hours
Lighting Control	Dimmable (0-10V, PWM) / Daylight & Motion Sensor
Warranty	10-Year Limited
Operational Temperature (Ta)	-40°C ~ 60°C
Storage Temp. / Humidity	-40°C ~ 80°C / IP68 Waterproof Rated Fixture
Transient Surge Protection	6kV / 3kA (optional 10kV / 5kA) (L - L, L-G)

\* Test data @ 25°C

NOTE: All Values Have ±7% Tolerance

NOTE: Light intensities measured directly below fixture





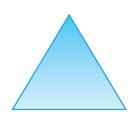








## **Illumination Levels - F5 Type V Frosted**



Type V Frosted - Long		
Height	LUX	FC
3m / 9.8ft	353	33
4m / 13ft	255	24
5m / 16.5ft	185	17
6m / 20ft	126	12

OPTICS: No Reflector & Frosted Plastic Lens.